





Time Trial - Master B

Race distance: 3 laps - 750m

Audit Trail for 714 VALENTI, Jason

Laps To Go	Stage	Time	Section	Diff +/-
2.5	int	14.248	14.248	+1.350
2.0	lap 1	22.891	8.642	+2.033
1.5	int	31.127	8.235	+2.579
1.0	lap 2	39.339	8.211	+2.992
0.5	int	47.782	8.443	+3.602
0.0	FINISH	56.564	8.781	+4.169





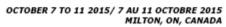
2015-10-09 10:42:43













Time Trial - Master B

Race distance : 3 laps - 750m

Audit Trail for 719 SIMPSON, Brian

Laps To Go	Storo	Time	Castian	Diff +/-
10 00	Stage	Time	Section	DIII +/-
2.5	int	15.070	15.070	+2.172
2.0	lap 1	23.348	8.277	+2.490
1.5	int	31.240	7.892	+2.692
1.0	lap 2	39.261	8.020	+2.914
0.5	int	47.658	8.397	+3.478
0.0	FINISH	56.440	8.782	+4.045





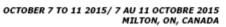














Time Trial - Master B

Race distance: 3 laps - 750m

Audit Trail for 712 SCHNEIDER, Christian

Laps To Go	Stage	Time	Section	Diff +/-
2.5	int	14.036	14.036	+1.138
2.0	lap 1	22.341	8.305	+1.483
1.5	int	30.559	8.217	+2.011
1.0	lap 2	39.027	8.467	+2.680
0.5	int	47.889	8.862	+3.709
0.0	FINISH	57.030	9.140	+4.635



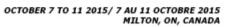














Time Trial - Master B

Race distance : 3 laps - 750m

Audit Trail for 718 RAPLEY, Brooks

Laps				
To Go	Stage	Time	Section	Diff +/-
2.5	int	12.934	12.934	+0.036
2.0	lap 1	21.609	8.674	+0.751
1.5	int	30.016	8.407	+1.468
1.0	lap 2	38.473	8.456	+2.126
0.5	int	46.987	8.514	+2.807
0.0	FINISH	55.692	8.704	+3.297




















Time Trial - Master B

Race distance: 3 laps - 750m

Audit Trail for 709 NASH, Mike

Laps To Go	Stage	Time	Section	Diff +/-
2.5	int	14.553	14.553	+1.655
2.0	lap 1	23.116	8.562	+2.258
1.5	int	31.233	8.117	+2.685
1.0	lap 2	39.169	7.935	+2.822
0.5	int	47.069	7.900	+2.889
0.0	FINISH	55.080	8.011	+2.685






2015-10-09 10:42:43













Time Trial - Master B

Race distance: 3 laps - 750m

Audit Trail for 710 LABANCZ, David

Laps To Go	Stage	Time	Section	Diff +/-
2.5	int	13.840	13.840	+0.942
2.0	lap 1	22.223	8.383	+1.365
1.5	int	30.261	8.037	+1.713
1.0	lap 2	38.315	8.054	+1.968
0.5	int	46.457	8.141	+2.277
0.0	FINISH	54.867	8.410	+2.472
















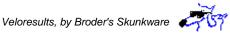


Time Trial - Master B

Race distance : 3 laps - 750m

Audit Trail for 716 HOBSON, Darren

Laps To Go	Stage	Time	Section	Diff +/-
2.5	int	13.526	13.526	+0.628
2.0	lap 1	21.861	8.334	+1.003
1.5	int	30.127	8.266	+1.579
1.0	lap 2	38.638	8.510	+2.291
0.5	int	47.492	8.854	+3.312
0.0	FINISH	56.780	9.287	+4.385
















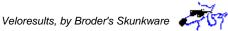


Time Trial - Master B

Race distance: 3 laps - 750m

Audit Trail for 705 GANTLEY, Jim

Laps				
To Go	Stage	Time	Section	Diff +/-
2.5	int	15.059	15.059	+2.161
2.0	lap 1	24.064	9.005	+3.206
1.5	int	32.964	8.900	+4.416
1.0	lap 2	42.034	9.069	+5.687
0.5	int	51.196	9.162	+7.016
0.0	FINISH	1:00.491	9.294	+8.096


















Time Trial - Master B

Race distance : 3 laps - 750m

Audit Trail for 711 ENNS, David

Laps To Go	Stage	Time	Section	Diff +/-
2.5	int	13.594	13.594	+0.696
2.0	lap 1	21.781	8.187	+0.923
1.5	int	29.641	7.859	+1.093
1.0	lap 2	37.686	8.045	+1.339
0.5	int	46.147	8.461	+1.967
0.0	FINISH	55.108	8.960	+2.713



















Time Trial - Master B

Race distance: 3 laps - 750m

Audit Trail for 722 DEBELLEFEUILLE, Craig

Laps To Go	Stage	Time	Section	Diff +/-
2.5	int	12.898	12.898	+0.000
2.0	lap 1	20.858	7.960	+0.000
1.5	int	28.548	7.689	+0.000
1.0	lap 2	36.352	7.803	+0.005
0.5	int	44.299	7.947	+0.119
0.0	FINISH	52.506	8.206	+0.111


















Time Trial - Master B

Race distance: 3 laps - 750m

Audit Trail for 715 CUMMINGS, Killian

Laps To Go	Stage	Time	Section	Diff +/-
2.5	int	14.109	14.109	+1.211
2.0	lap 1	22.955	8.846	+2.097
1.5	int	31.498	8.543	+2.950
1.0	lap 2	40.129	8.630	+3.782
0.5	int	49.048	8.919	+4.868
0.0	FINISH	58.454	9.406	+6.059



















Time Trial - Master B

Race distance: 3 laps - 750m

Audit Trail for 706 BEIT, Paul

Laps To Go	Stage	Time	Section	Diff +/-
2.5	int	14.321	14.321	+1.423
2.0	lap 1	22.914	8.592	+2.056
1.5	int	31.019	8.105	+2.471
1.0	lap 2	39.230	8.210	+2.883
0.5	int	47.828	8.597	+3.648
0.0	FINISH	56.954	9.126	+4.559


















Time Trial - Master B

Race distance: 3 laps - 750m

Audit Trail for 717 MCKEE, Steve

Laps				
To Go	Stage	Time	Section	Diff +/-
2.5	int	14.068	14.068	+1.170
2.0	lap 1	22.145	8.077	+1.287
1.5	int	29.784	7.639	+1.236
1.0	lap 2	37.475	7.690	+1.128
0.5	int	45.338	7.862	+1.158
0.0	FINISH	53.435	8.096	+1.040


















Time Trial - Master B

Race distance: 3 laps - 750m

Audit Trail for 701 FIREK, Chris

Laps To Go	Stage	Time	Section	Diff +/-
2.5	int	13.491	13.491	+0.593
2.0	lap 1	21.524	8.032	+0.666
1.5	int	29.245	7.720	+0.697
1.0	lap 2	36.971	7.726	+0.624
0.5	int	44.826	7.855	+0.646
0.0	FINISH	52.876	8.049	+0.481


















Time Trial - Master B

Race distance: 3 laps - 750m

Audit Trail for 720 ATKINS, Brent

Laps				
To Go	Stage	Time	Section	Diff +/-
2.5	int	13.207	13.207	+0.309
2.0	lap 1	21.152	7.944	+0.294
1.5	int	28.748	7.595	+0.200
1.0	lap 2	36.347	7.599	+0.000
0.5	int	44.180	7.833	+0.000
0.0	FINISH	52.395	8.215	+0.000

Approved by

the College of Commisaires











