

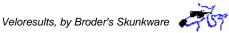


## **Time Trial - Master A**

Race distance: 24 laps - 1000m

## Audit Trail for 602 TRAINI, Enrico

Laps To Go	Stage	Time	Section	Diff +/-
3.5	int	14.283	14.283	+1.337
3.0	lap 1	22.791	8.508	+1.918
2.5	int	30.807	8.015	+2.312
2.0	lap 2	38.892	8.084	+2.626
1.5	int	47.177	8.284	+2.755
1.0	lap 3	55.660	8.482	+2.642
0.5	int	1:04.443	8.783	+2.581
0.0	FINISH	1:13.509	9.066	+2.896



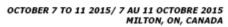














## **Time Trial - Master A**

Race distance: 24 laps - 1000m

# Audit Trail for 605 MCLEAN, James

Laps To Go	Stage	Time	Section	Diff +/-
3.5	int	13.213	13.213	+0.267
3.0	lap 1	21.313	8.099	+0.440
2.5	int	29.167	7.853	+0.672
2.0	lap 2	37.310	8.143	+1.044
1.5	int	45.807	8.496	+1.385
1.0	lap 3	54.634	8.827	+1.616
0.5	int	1:03.522	8.888	+1.660
0.0	FINISH	1:12.677	9.154	+2.064





















## **Time Trial - Master A**

Race distance : 24 laps - 1000m

# Audit Trail for 604 HIGUCHI, Masa

Laps To Go	Stage	Time	Section	Diff +/-
3.5	int	13.726	13.726	+0.780
3.0	lap 1	22.094	8.368	+1.221
2.5	int	30.162	8.067	+1.667
2.0	lap 2	38.337	8.174	+2.071
1.5	int	46.736	8.399	+2.314
1.0	lap 3	55.361	8.624	+2.343
0.5	int	1:04.221	8.860	+2.359
0.0	FINISH	1:13.306	9.085	+2.693



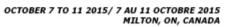














## **Time Trial - Master A**

Race distance: 24 laps - 1000m

# Audit Trail for 608 GILLIGAN, Mark

Laps To Go	Stage	Time	Section	Diff +/-
3.5	int	13.834	13.834	+0.888
3.0	lap 1	22.416	8.582	+1.543
2.5	int	30.654	8.237	+2.159
2.0	lap 2	38.975	8.320	+2.709
1.5	int	47.476	8.501	+3.054
1.0	lap 3	56.249	8.772	+3.231
0.5	int	1:05.222	8.973	+3.360
0.0	FINISH	1:14.306	9.084	+3.693






2015-10-09 10:52:41











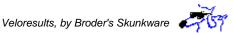


## **Time Trial - Master A**

Race distance: 24 laps - 1000m

## Audit Trail for 607 FONTANAUD, Jérémie

Laps To Go	Store	Time	Continu	Diff +/-
10 00	Stage	rime	Section	DIII +/-
3.5	int	13.981	13.981	+1.035
3.0	lap 1	22.317	8.335	+1.444
2.5	int	30.373	8.056	+1.878
2.0	lap 2	38.407	8.033	+2.141
1.5	int	46.628	8.221	+2.206
1.0	lap 3	55.025	8.396	+2.007
0.5	int	1:03.664	8.638	+1.802
0.0	FINISH	1:12.393	8.729	+1.780



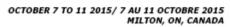














## **Time Trial - Master A**

Race distance : 24 laps - 1000m

## Audit Trail for 603 BAERG, Brent

Laps To Go	Stage	Time	Section	Diff +/-
3.5	int	13.782	13.782	+0.836
3.0	lap 1	22.005	8.222	+1.132
2.5	int	29.718	7.713	+1.223
2.0	lap 2	37.504	7.785	+1.238
1.5	int	45.528	8.023	+1.106
1.0	lap 3	53.939	8.411	+0.921
0.5	int	1:02.770	8.830	+0.908
0.0	FINISH	1:12.035	9.265	+1.422
















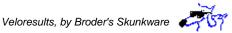


## **Time Trial - Master A**

Race distance : 24 laps - 1000m

## Audit Trail for 601 PALMA, Mark

Laps To Go	Stage	Time	Section	Diff +/-
3.5	int	13.921	13.921	+0.975
3.0	lap 1	22.556	8.634	+1.683
2.5	int	30.880	8.323	+2.385
2.0	lap 2	39.140	8.260	+2.874
1.5	int	47.456	8.315	+3.034
1.0	lap 3	55.934	8.478	+2.916
0.5	int	1:04.607	8.673	+2.745
0.0	FINISH	1:13.493	8.885	+2.880


















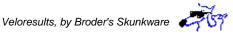


## **Time Trial - Master A**

Race distance : 24 laps - 1000m

# Audit Trail for 606 NUTTALL, Michael

Laps To Go	Stage	Time	Section	Diff +/-
3.5	int	12.946	12.946	+0.000
3.0	lap 1	20.873	7.927	+0.000
2.5	int	28.495	7.622	+0.000
2.0	lap 2	36.266	7.770	+0.000
1.5	int	44.422	8.156	+0.000
1.0	lap 3	53.018	8.596	+0.000
0.5	int	1:02.134	9.115	+0.272
0.0	FINISH	1:11.736	9.602	+1.123





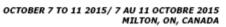














## **Time Trial - Master A**

Race distance: 24 laps - 1000m

## Audit Trail for 610 CHARRUAU, Mathieu

Laps To Go	Stage	Time	Section	Diff +/-
3.5	int	13.346	13.346	+0.400
3.0	lap 1	21.680	8.334	+0.807
2.5	int	29.618	7.938	+1.123
2.0	lap 2	37.479	7.860	+1.213
1.5	int	45.393	7.914	+0.971
1.0	lap 3	53.493	8.099	+0.475
0.5	int	1:01.862	8.369	+0.000
0.0	FINISH	1:10.613	8.751	+0.000

Approved by the College of Commisaires









