



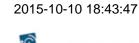
Individual Pursuit Final - Master A

Race distance: 12 laps - 3km

Audit Trail for 601 PALMA, Mark

Laps To Go	Stage	Time	Section	Diff +/-
11.5	int	14.876	14.876	+1.300
11.0	lap 1	24.353	9.477	+1.900
10.5	int	33.576	9.222	+2.453
10.0	lap 2	42.805	9.229	+3.139
9.5	int	51.985	9.180	+3.637
9.0	lap 3	1:01.158	9.172	+4.036
8.5	int	1:10.406	9.248	+4.393
8.0	lap 4	1:19.718	9.311	+4.808
7.5	int	1:29.123	9.405	+5.303
7.0	lap 5	1:38.610	9.487	+5.908
6.5	int	1:48.175	9.564	+6.621
6.0	lap 6	1:57.729	9.553	+7.346
5.5	int	2:07.264	9.534	+8.027
5.0	lap 7	2:16.785	9.521	+8.700
4.5	int	2:26.368	9.582	+9.407
4.0	lap 8	2:35.968	9.599	+10.146
3.5	int	2:45.597	9.629	+10.911
3.0	lap 9	2:55.258	9.660	+11.809
2.5	int	3:04.964	9.706	+12.714
2.0	lap 10	3:14.691	9.727	+13.597

Laps				
To Go	Stage	Time	Section	Diff +/-
1.5	int	3:24.424	9.732	+14.456
1.0	lap 11	3:34.124	9.699	+15.200
0.5	int	3:43.660	9.536	+15.752
0.0	FINISH	3:53.040	9.380	+16.144



1 of 1

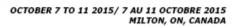














Individual Pursuit Final - Master A

Race distance: 12 laps - 3km

Audit Trail for 607 FONTANAUD, Jérémie

Laps To Go	Stage	Time	Section	Diff +/-
11.5	int	14.769	14.769	+1.193
11.0	lap 1	23.646	8.876	+1.193
10.5	int	32.098	8.452	+0.975
10.0	lap 2	40.525	8.426	+0.859
9.5	int	49.107	8.582	+0.759
9.0	lap 3	57.873	8.765	+0.751
8.5	int	1:06.813	8.940	+0.800
8.0	lap 4	1:15.956	9.142	+1.046
7.5	int	1:25.271	9.315	+1.451
7.0	lap 5	1:34.618	9.347	+1.916
6.5	int	1:44.138	9.519	+2.584
6.0	lap 6	1:53.793	9.654	+3.410
5.5	int	2:03.501	9.708	+4.264
5.0	lap 7	2:13.196	9.695	+5.111
4.5	int	2:22.924	9.728	+5.963
4.0	lap 8	2:32.736	9.811	+6.914
3.5	int	2:42.550	9.813	+7.864
3.0	lap 9	2:52.283	9.732	+8.834
2.5	int	3:01.996	9.713	+9.746
2.0	lap 10	3:11.712	9.715	+10.618

Laps To Go	Stage	Time	Section	Diff +/-
1.5	int	3:21.416	9.703	+11.448
1.0	lap 11	3:31.121	9.705	+12.197
0.5	int	3:40.866	9.744	+12.958
0.0	FINISH	3:50.662	9.796	+13.766




















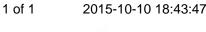
Individual Pursuit Final - Master A

Race distance: 12 laps - 3km

Audit Trail for 609 REID, Chris

Laps				
To Go	Stage	Time	Section	Diff +/-
11.5	int	16.341	16.341	+2.765
11.0	lap 1	26.052	9.711	+3.599
10.5	int	35.270	9.217	+4.147
10.0	lap 2	44.468	9.197	+4.802
9.5	int	53.604	9.136	+5.256
9.0	lap 3	1:02.711	9.107	+5.589
8.5	int	1:12.034	9.322	+6.021
8.0	lap 4	1:21.365	9.331	+6.455
7.5	int	1:30.859	9.493	+7.039
7.0	lap 5	1:40.394	9.534	+7.692
6.5	int	1:49.946	9.551	+8.392
6.0	lap 6	1:59.529	9.583	+9.146
5.5	int	2:09.080	9.550	+9.843
5.0	lap 7	2:18.517	9.436	+10.432
4.5	int	2:27.961	9.444	+11.000
4.0	lap 8	2:37.426	9.464	+11.604
3.5	int	2:46.955	9.529	+12.269
3.0	lap 9	2:56.510	9.555	+13.061
2.5	int	3:06.140	9.629	+13.890
2.0	lap 10	3:15.824	9.684	+14.730

Laps To Go	Stage	Time	Section	Diff +/-
1.5	int	3:25.477	9.652	+15.509
1.0	lap 11	3:35.130	9.653	+16.206
0.5	int	3:44.453	9.322	+16.545
0.0	FINISH	3.53.462	9 009	+16 566





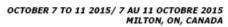














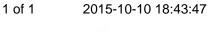
Individual Pursuit Final - Master A

Race distance: 12 laps - 3km

Audit Trail for 608 GILLIGAN, Mark

Laps To Go	Stage	Time	Section	Diff +/-
11.5	int	14.089	14.089	+0.513
11.0	lap 1	23.216	9.126	+0.763
10.5	int	32.231	9.015	+1.108
10.0	lap 2	41.435	9.204	+1.769
9.5	int	50.897	9.461	+2.549
9.0	lap 3	1:00.486	9.589	+3.364
8.5	int	1:10.133	9.646	+4.120
8.0	lap 4	1:19.820	9.687	+4.910
7.5	int	1:29.365	9.544	+5.545
7.0	lap 5	1:38.913	9.548	+6.211
6.5	int	1:48.471	9.557	+6.917
6.0	lap 6	1:58.074	9.603	+7.691
5.5	int	2:07.600	9.525	+8.363
5.0	lap 7	2:17.026	9.426	+8.941
4.5	int	2:26.380	9.353	+9.419
4.0	lap 8	2:35.709	9.329	+9.887
3.5	int	2:45.003	9.294	+10.317
3.0	lap 9	2:54.368	9.365	+10.919
2.5	int	3:03.721	9.352	+11.471
2.0	lap 10	3:13.040	9.318	+11.946

Laps To Go	Stage	Time	Section	Diff +/-
1.5	int	3:22.426	9.385	+12.458
1.0	lap 11	3:31.872	9.446	+12.948
0.5	int	3:41.185	9.313	+13.277
0.0	FINISH	3:50.450	9.264	+13.554



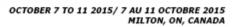














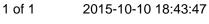
Individual Pursuit Final - Master A

Race distance: 12 laps - 3km

Audit Trail for 610 CHARRUAU, Mathieu

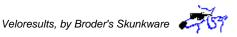
Laps				
To Go	Stage	Time	Section	Diff +/-
11.5	int	13.778	13.778	+0.202
11.0	lap 1	22.566	8.787	+0.113
10.5	int	31.123	8.557	+0.000
10.0	lap 2	39.666	8.542	+0.000
9.5	int	48.348	8.682	+0.000
9.0	lap 3	57.122	8.774	+0.000
8.5	int	1:06.013	8.891	+0.000
8.0	lap 4	1:14.910	8.897	+0.000
7.5	int	1:23.820	8.909	+0.000
7.0	lap 5	1:32.702	8.882	+0.000
6.5	int	1:41.554	8.851	+0.000
6.0	lap 6	1:50.383	8.829	+0.000
5.5	int	1:59.237	8.853	+0.000
5.0	lap 7	2:08.085	8.848	+0.000
4.5	int	2:16.961	8.875	+0.000
4.0	lap 8	2:25.822	8.861	+0.000
3.5	int	2:34.686	8.864	+0.000
3.0	lap 9	2:43.449	8.763	+0.000
2.5	int	2:52.250	8.801	+0.000
2.0	lap 10	3:01.094	8.843	+0.000

,				
Laps To Go	Stage	Time	Section	Diff +/-
1.5	int	3:09.968	8.873	+0.000
1.0	lap 11	3:18.924	8.956	+0.000
0.5	int	3:27.908	8.984	+0.000
0.0	FINISH	3:36 896	8 988	+0.000

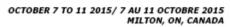














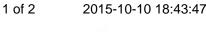
Individual Pursuit Final - Master A

Race distance: 12 laps - 3km

Audit Trail for 604 HIGUCHI, Masa

Laps				
To Go	Stage	Time	Section	Diff +/-
11.5	int	13.576	13.576	+0.000
11.0	lap 1	22.453	8.876	+0.000
10.5	int	31.358	8.905	+0.235
10.0	lap 2	40.323	8.965	+0.657
9.5	int	49.505	9.181	+1.157
9.0	lap 3	58.757	9.252	+1.635
8.5	int	1:07.996	9.238	+1.983
8.0	lap 4	1:17.315	9.318	+2.405
7.5	int	1:26.740	9.425	+2.920
7.0	lap 5	1:36.310	9.570	+3.608
6.5	int	1:45.930	9.619	+4.376
6.0	lap 6	1:55.585	9.655	+5.202
5.5	int	2:05.352	9.766	+6.115
5.0	lap 7	2:15.155	9.803	+7.070
4.5	int	2:25.007	9.852	+8.046
4.0	lap 8	2:35.414	10.406	+9.592
3.5	int	2:44.438	9.024	+9.752
3.0	lap 9	2:54.129	9.691	+10.680
2.5	int	3:03.778	9.648	+11.528
2.0	lap 10	3:13.502	9.723	+12.408

Laps				
To Go	Stage	Time	Section	Diff +/-
1.5	int	3:23.348	9.846	+13.380
1.0	lap 11	3:33.144	9.795	+14.220
0.5	int	3:42.974	9.830	+15.066
0.0	FINISH	3:52.749	9.774	+15.853















OCTOBER 7 TO 11 2015/ 7 AU 11 OCTOBRE 2015 MILTON, ON, CANADA



Individual Pursuit Final - Master A

Race distance: 12 laps - 3km

Audit Trail for 604 HIGUCHI, Masa

Approved by the College of Commisaires

